XPower

PRELIMINARY SPEC



ATTENTION OBSERVE PRECAUTIONS FOR HANDLING **ELECTROSTATIC** DISCHARGE SENSITIVE **DEVICES**

Features

- PLCC-4 PACKAGE.
- SINGLE COLOR.
- HIGH LUMINANCE.
- HIGH POWER.OPERATING CURRENT @350mA.
- SUITABLE FOR ALL SMT ASSEMBLY METHODS.
- PACKAGE: 300PCS / REEL.
- MOISTURE SENSITIVITY LEVEL: LEVEL 4.
- RoHS COMPLIANT.

Application Note

Static electricity and surge damage the LEDS.

It is recommended to use a wrist band or anti-electrostatic glove when handling the LEDs.

All devices, equipment and machinery must be electrically grounded.

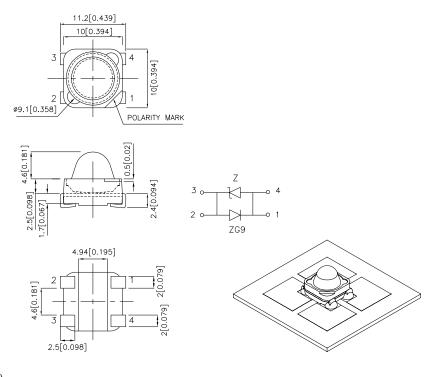
Part Number: AAD1-1010ZG9ZC Green



Applications

- traffic signaling.
- backlighting (illuminated advertising, general lighting).
- interior and exterior automotive lighting.
- substitution of micro incandescent lamps.
- portable light source (e.g. bicycle flashlight).
- signal and symbol luminaire for orientation.
- marker lights (e.g. steps, exit ways, etc).
- decorative and entertainment lighting.
- indoor and outdoor commercial and residential architectural lighting.

Package Dimensions



- 1. All dimensions are in millimeters (inches).
- 2.Tolerance is $\pm 0.25 (0.01\mbox{"})$ unless otherwise noted.
- 3. Specifications are subject to change without notice.
- 4. The device has a single mounting surface. The device must be mounted according to the specifications.

SPEC NO: DSAH1975 **REV NO: V.1** DATE: FEB/08/2007 **PAGE: 1 OF 5** APPROVED: J. Lu CHECKED: Allen Liu DRAWN: Y.L.LI ERP:1201001891

Selection Guide

Part No.	Dice	Lens Type	luminous Intensity [2] lv(cd)@ 350 mA		Фv (lm) [2] @ 350 mA		Viewing Angle [1]
			Min.	Тур.	Min.	Тур.	201/2
AAD1-1010ZG9ZC	GREEN (AllnGaN)	WATER CLEAR	65	85	35	48	20°

Notes

Absolute Maximum Ratings at TA=25°C

Parameter	Symbol	Value	Unit	
Power dissipation	Pt	1.15	W	
Reverse Voltage	VR	not designed for reverse operation	V	
Junction temperature	TJ	110	°C	
Operating Temperature	Тор	-40 To +85	°C	
Storage Temperature	Tstg	-40 To +85	°C	
DC Forward Current [1]	lF	350	mA	
Peak Forward Current [2]	lғм	500	mA	
Thermal resistance [1]	Rth	47	°C/W	

Notes:

Electrical / Optical Characteristics at TA=25°C

Parameter	Symbol	Value	Unit	
Wavelength at peak emission IF=350mA [Typ.]	λpeak	525	nm	
Dominant Wavelength IF=350mA [Typ.]	λDom [1]	530	nm	
Spectral bandwidth at 50%ΦREL MAX IF=350mA [Typ.]	Δλ	45	nm	
Viewing angle at 50%Φ∨ [Typ.]	θ	20	0	
Forward Voltage Ir=350mA [Min.]		2.7		
Forward Voltage IF=350mA [Typ.]	VF [2]	3.3	V	
Forward Voltage IF=350mA [Max.]		3.8		
Reverse Current (VR=5V) [Max.]	lr	not designed for reverse operation	μА	
Temperature coefficient of λpeak IF=350mA, -10°C≤ T≤100°C [Typ.]	TCλpeak	0.16	nm/°C	
Temperature coefficient of λdom I _F =350mA, -10°C≤ T≤100°C [Typ.]	TCλdom	0.14	nm/°C	
Temperature coefficient of VF IF=350mA, -10° C \leq T \leq 100 $^{\circ}$ C [Typ.]	TCv	-2.0	mV/°C	

Notes:

 SPEC NO: DSAH1975
 REV NO: V.1
 DATE: FEB/08/2007
 PAGE: 2 OF 5

 APPROVED: J. Lu
 CHECKED: Allen Liu
 DRAWN: Y.L.LI
 ERP:1201001891

^{1.01/2} is the angle from optical centerline where the luminous intensity is 1/2 the optical centerline value.

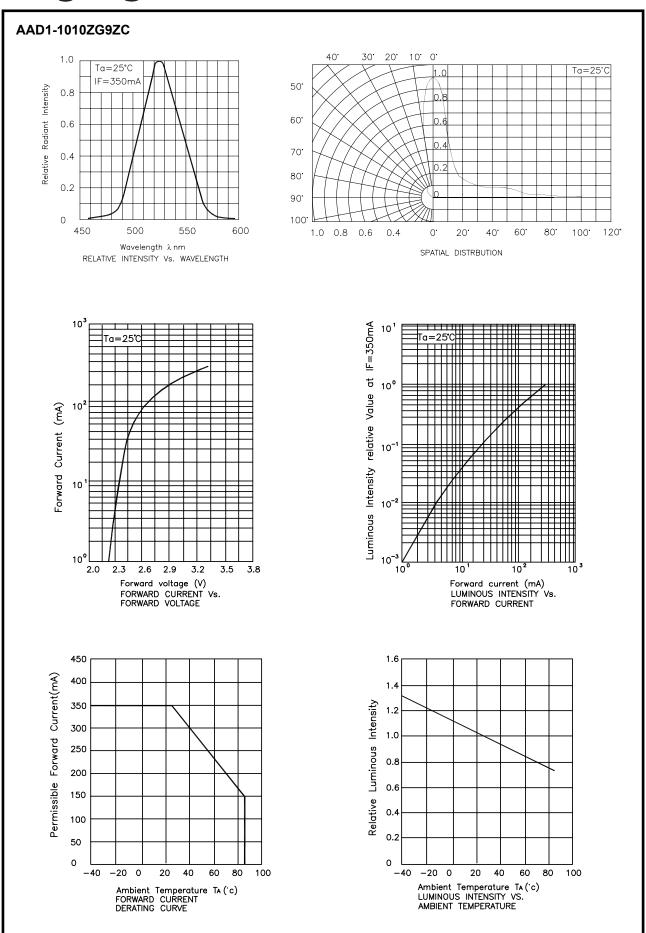
^{2.} Luminous intensity/ luminous Flux: +/-15%.

^{1.}Results from mounting on PC board FR4(pad size≥100mm² per pad), mounted on pc board-metal core PCB is recommend for lowest thermal Resistance.

^{2.1/10} Duty Cycle, 0.1ms Pulse Width.

^{1.}Wavelength: +/-1nm.

^{2.} Forward Voltage: +/-0.1V.

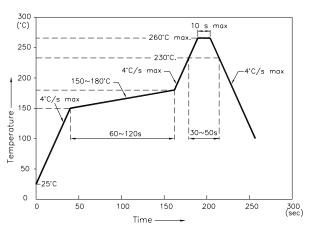


 SPEC NO: DSAH1975
 REV NO: V.1
 DATE: FEB/08/2007
 PAGE: 3 OF 5

 APPROVED: J. Lu
 CHECKED: Allen Liu
 DRAWN: Y.L.LI
 ERP:1201001891

AAD1-1010ZG9ZC

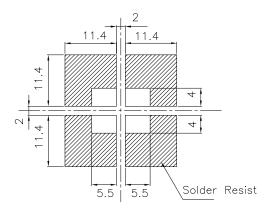
Reflow Soldering Profile For Lead-free SMT Process.



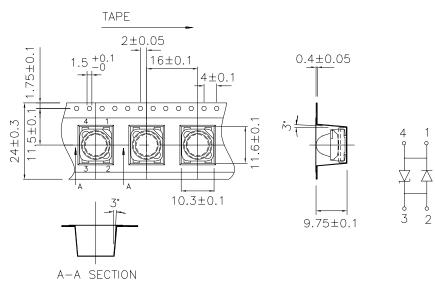
NOTES:

- 1.We recommend the reflow temperature 245°C(+/-5°C).The maximum soldering temperature should be limited to 260°C.
- 2.Don't cause stress to the epoxy resin while it $\,$ is exposed to high temperature.
- 3. Number of reflow process shall be 2 times or less.

Recommended Soldering Pattern (Units: mm; Tolerance: ± 0.1)

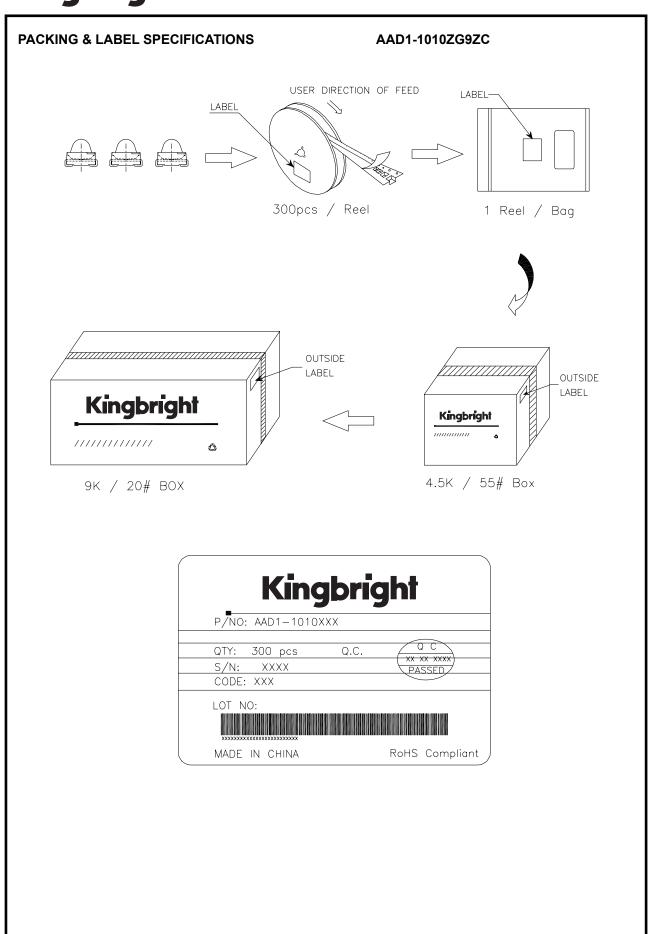


Tape Specifications (Units: mm)



SPEC NO: DSAH1975 REV NO: V.1
APPROVED: J. Lu CHECKED: Allen Liu

DATE: FEB/08/2007 DRAWN: Y.L.LI PAGE: 4 OF 5 ERP:1201001891



 SPEC NO: DSAH1975
 REV NO: V.1
 DATE: FEB/08/2007
 PAGE: 5 OF 5

 APPROVED: J. Lu
 CHECKED: Allen Liu
 DRAWN: Y.L.LI
 ERP:1201001891